
# **Unit 3 Lesson 4: Interpret This, Interpret That**

## 1 Math Talk: Units (Warm up)

**Student Task Statement** 



Mentally calculate each value.

5 granola bars cost \$20. How much is 1 worth?

A car travels at a constant speed and goes 100 miles in 2.5 hours. How fast is the car travelling in miles per hour?

Tyler can do 50 sit-ups in 4 minutes. What is his average sit-ups per minute?

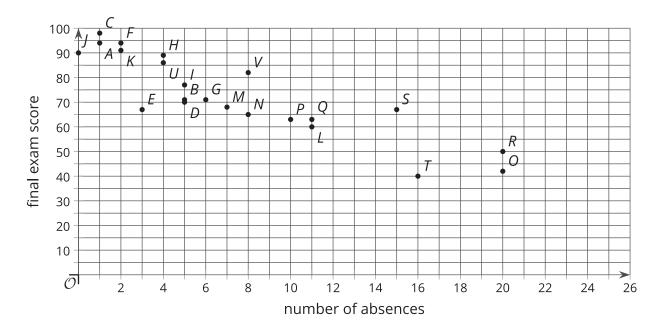
3 ounces of yeast flakes costs \$4.29. What is the cost for 1 ounce?

### **2 Absences and Scores**

#### **Student Task Statement**

Here are a table and scatter plot representing the number of students' absences and their final exam scores.

student	number of absences	final exam score	student	number of absences	final exam score
Α	1	94	М	7	68
В	5	71	N	8	65
С	1	98	0	20	42
D	5	70	Р	10	63
Е	3	67	Q	11	63
F	2	94	R	20	50
G	6	71	S	15	67
Н	4	89	Т	16	40
I	5	77	U	4	86
J	0	90	V	8	82
K	2	91	W		
L	11	60			

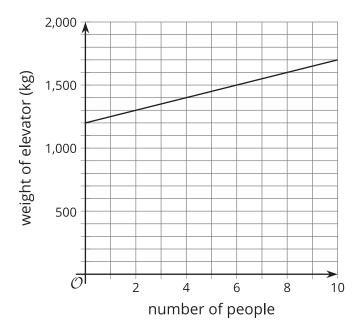


- 1. What are the coordinates of the point in the scatter plot that represents student *G*?
- 2. What are the coordinates of the point in the scatter plot that represents student *R*?
- 3. What is the final exam score of the student who has perfect attendance?
- 4. What are the final exam scores of the students with the most absences?
- 5. How many absences does the student with the highest score have?
- 6. How many absences does the student with the lowest score have?
- 7. If student W has 12 absences, what final exam score do you estimate the student will have? Plot this point on the scatter plot.

## **3 Elevator Weights**

#### **Student Task Statement**

Here is a linear model of the weight of an elevator and the number of people on the elevator.



- 1. Find these values. Explain your reasoning.
  - a. the weight of the elevator when 6 people are on it
  - b. the number of people on the elevator when it weighs 1,400 kg
  - c. the weight of the elevator when no people are on it
  - d. the increase in elevator weight for each additional person according to the model
- 2. Which of your answers corresponds to the slope of the line in the graph?
- 3. Which of your answers corresponds to the y-intercept of the line in the graph?
- 4. This model can be represented with the equation y = 1,200 + 50x. An equation for a different model is written y = 70x + 1,000. What are some things you can say about this new model?