

### **Lesson 14: Towers of 10**

• Let's figure out how many cubes are hidden.

# Warm-up: What Do You Know About 10?

What do you know about 10?





## 14.2: How Many Cubes Are Hidden?

Han had a tower of 10 cubes.

He snapped it into 2 parts and hid 1 part behind his back.

He showed his partner 4 cubes.

How many cubes is Han hiding behind his back?

10 = \_\_\_\_ + \_\_\_\_






#### 14.3: Centers: Choice Time

Choose a center.

What's Behind My Back?



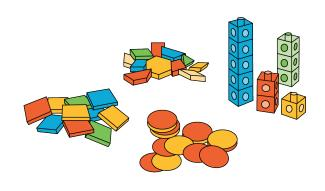
Math Fingers



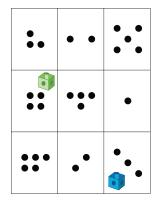
Shake and Spill



**Counting Collections** 



Roll and Add





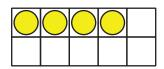


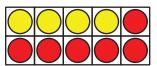
## **Section Summary**

**Section Summary** 

In this section, we found many different ways to make 10.


We used a 10-frame and our fingers to show numbers and figure out how many more are needed to make 10.






There are 4 counters.

We need 6 more counters to make 10.



There are 9 fingers.

We need to put up 1 more finger to make 10.



We used equations to show different ways to make 10.

$$10 = 4 + 6$$

$$10 = 9 + 1$$

