# Illustrative Mathematics

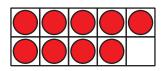
**Kindergarten Unit 8** Lesson 19 CC BY 2021 Illustrative Mathematics®

## Unit 8 Lesson 19: Find the Number that Makes 10

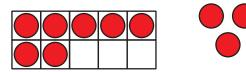
### WU How Many Do You See: Make 10 (Warm up)

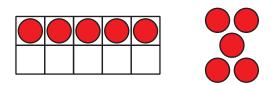
Student Task Statement

How many do you see? How do you see them?









#### 1 Color the Number to Make 10

Student Task Statement

- Partner A: Color in 1 number.
- Partner B: Color in the number that makes 10 with the same color.
- Switch colors and roles and repeat.

10	5	3	2
7	1	9	8
4	8	9	4
6	2	3	0
1	7	5	6

Choose your favorite way to make 10. Fill in the equation.

10 = \_\_\_\_\_+ \_\_\_\_

#### 2 Add to Make 10

Student Task Statement

Fill in the equation to show ways to make 10.

- 10 = 9 + \_\_\_\_
- 10 = 3 + \_\_\_\_
- 10 = 5 + \_\_\_\_
- 10 = 4 + \_\_\_\_\_
- 10 = 8 + \_\_\_\_
- 10 = 7 + \_\_\_\_\_

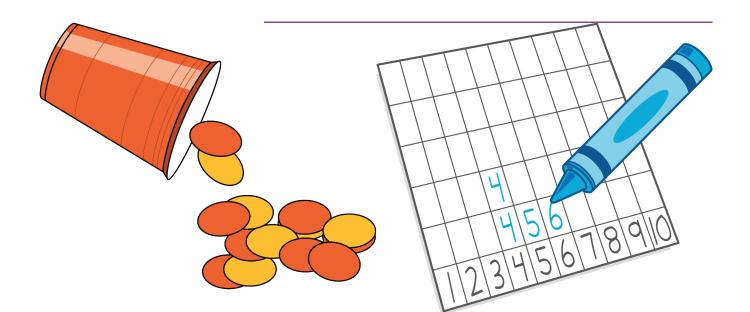
#### 3 Centers: Choice Time

Student Task Statement

Choose a center.

Shake and Spill

Number Race



Grab and Count





What's Behind My Back?



Pattern Blocks

